

(Right) Opd fan of Doublet Singlet.

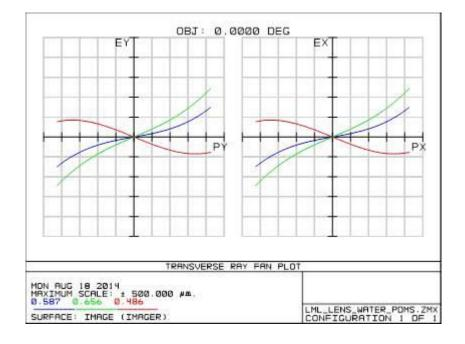
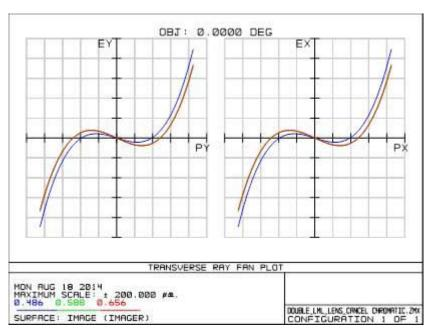


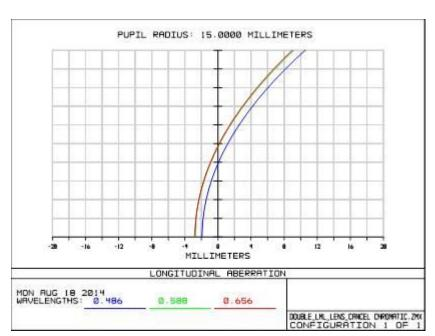
Figure 2. (Left) Ray fan of Adaptive Singlet.



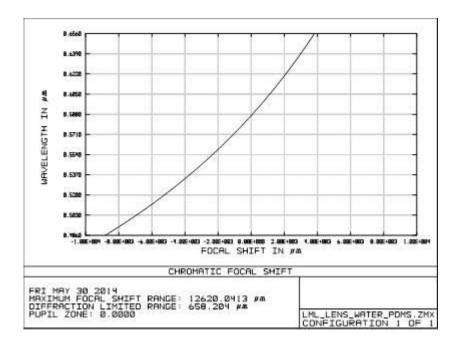
(Right) Ray fan of Doublet Singlet.



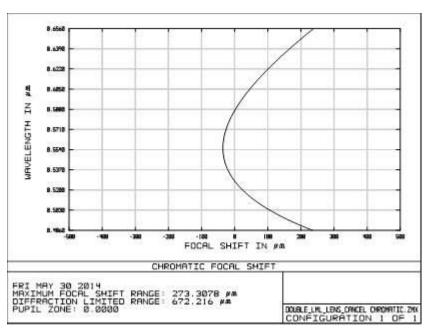
Figure 3. (Left) Longitudinal aberration of Adaptive Singlet.



(Right) Longitudinal aberration of Doublet Singlet.







(Right) Chromatic focal shift of Doublet Singlet.




Figure 5. (Left) Image simulation of Adaptive Singlet.




(Right) Image simulation of Adaptive Doublet.



Figure 6. (Left) Image simulation of Adaptive Singlet.

(Partial magnified)



(Right) Image simulation of Adaptive Doublet.

(Partial magnified)